

emission regulations.



The 850 is reaching due to the flexible adjustable working width of the side brushes a maximum of productivity. The unique suction mouth and the powerful suction turbine pick up highly effective material as grit, sand and bulky debris. The large water capacity ensures highest operating autonomy and reduces resetting times. The performance can be increased by the optional and innovative recycling system.





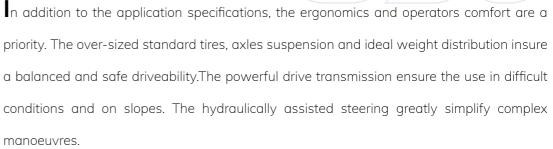


The innovative, modular structure, without the use of electronics, the belt-driven components and the easily removable side-mounted water tanks, simplify the access to all important components for service and maintenance. An additional maintenance hatch below the driver's seat and the button window support easy daily interventions on the suction mouth and hose.
















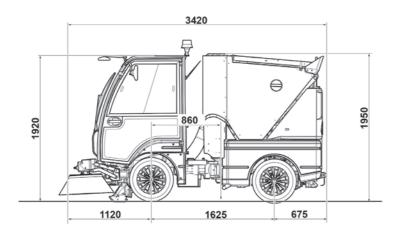


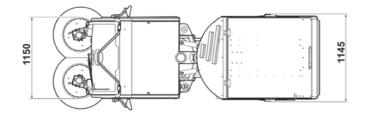
The full motion side brushes are excellent for sweeping corners, gutters and for increasing the working width. The large button window allows the operator perfect view on the suction mouth. As additional working tools a high pressure unit and a manual suction hose can be fitted optionally to enlarge the working spectrum.

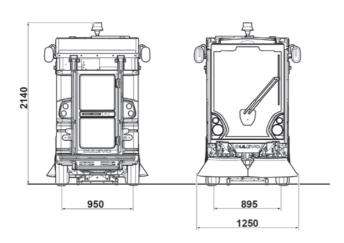


















Dulevo International S.p.A. Via Giovannino Guareschi, 1 43012 Fontanellato (PR) Italia Tel: +39-0521-827711



8

Fax: +39-0521-827795

www.dulevo.com

